



Superior Results
Through Unrivaled
Hospitality Intelligence.

Everywhere.

**OCTOBER 2023** 

# **MARKET SNAPSHOT:**

# **ASIA PACIFIC 2023**

Chee Hok Yean
President – Asia Pacific

HVS Singapore 137 Market Street, #04-02 Grace Global Raffles, Singapore 048943

HVS Anarock Mumbai 1002, Level 10, B Wing, One BKC Plot C 66, G Block, Bandra East Mumbai, Maharashtra, 400051

HVS Anarock New Delhi Level 7, Building 9B, Cyber City, DLF Phase III Gurugram, Haryana, 122002





# ASIA PACIFIC

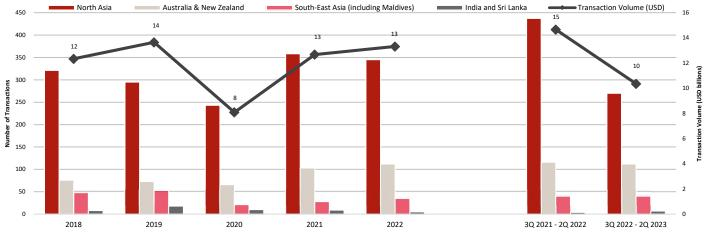
(Selected Markets)



#### **Transactions in the Asia Pacific**

In 2022, transaction activity in the Asia Pacific remained steady with a 4% increase in transaction volumes, achieving a transaction volume of approximately USD13.3 billion worth of hospitality assets. While some larger markets may have experienced slowed transaction volumes in the past fiscal year, most notably South Korea and China, other markets are making gains, including both Australia and Japan. Both countries registered increases in the past fiscal year (3Q2022 to 2Q2023) in transaction volumes of over a billion US\$. Ongoing market conditions including interest rate hikes, slower than anticipated resumption of flight routes and visitors continue to extend an uncertain investment environment in the year ahead.

#### Transaction History in Asia Pacific (2018 - 2Q 2023)

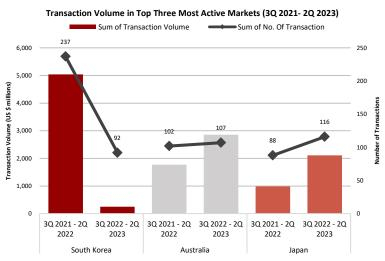


Source: HVS Research

\*please note mentions of "transaction values" pertains to the transaction volume based on relevant stake/interest as of the mentioned date

#### **Top Three Most Active Markets (30 2021 - 20 2023)**

Number of transactions have largely remained the same from 2021 to 2022, with transaction volumes increasing slightly by 4% year over year. It is clear the last 4 quarters of transactions (3Q 2022 to 2Q 2023 - 427 deals) have slowed compared to the 4 preceding quarters (3Q 2021 to 2Q 2022 - 593 deals) by 28%. In the last 4 quarters, the markets of Australia, Japan, and South Korea were leading the transaction volumes for the region. Japan doubled transaction volumes in the last 4 quarters versus the preceding period, registering an increase of US\$909 million.



Source: HVS Research

<sup>\*</sup>please note mentions of "transaction values" pertains to the transaction volume based on relevant stake/interest as of the mentioned date

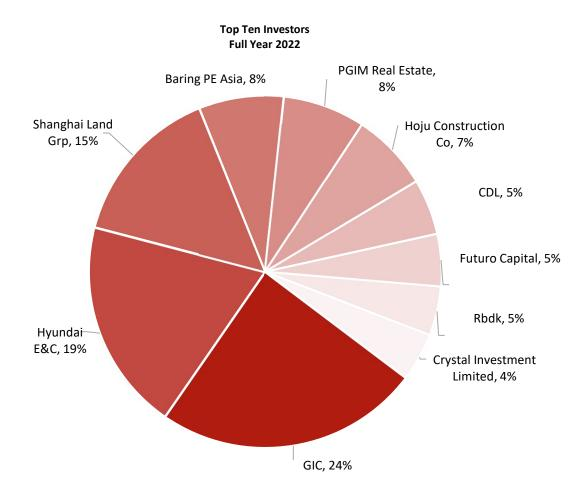


#### **Major Investors in the Asia Pacific**

In 2022, transaction activity from the top ten investors in the Asia Pacific accounted for approximately USD4.24 billion or 35% of total transaction volume.

In 2022, transaction volumes have steadily increased after a period of slowed activity throughout 2021, largely impacted by diminished investment sentiment arising from COVID. South Korea showed resilience with over USD \$4 billion in investments recorded, representing an 18% increase versus the previous year. South Korea ranks first followed by China, Australia, Japan, and Taiwan in volume of transactions for 2022, representing USD 10.3 billion.

In reviewing activity by number of transactions, Singapore-based GIC recorded 12 transactions in Australia, and 4 transactions in Japan. Japan-based APA Group recorded 6 transactions, with all properties based locally. Star Lake, a South Korea based company, Japan-based Domus GK each recorded 5 transactions in 2022.



Source: HVS Research

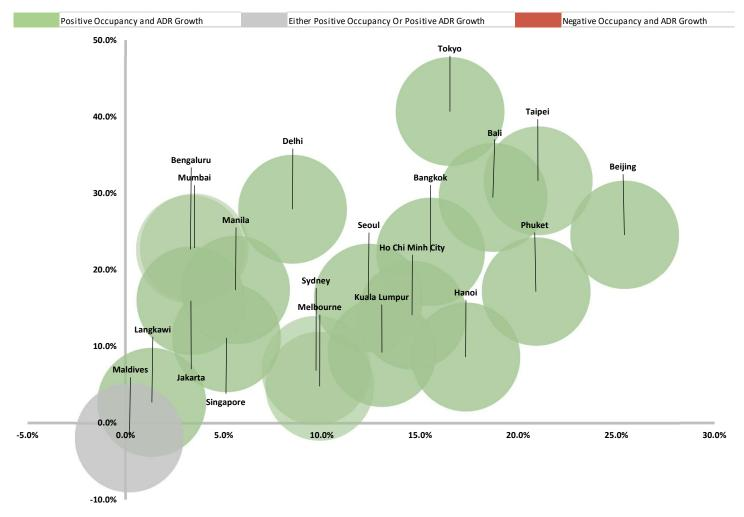
<sup>\*</sup>please note mentions of "transaction values" pertains to the transaction volume based on relevant stake/interest as of the mentioned date



#### Hotel Performance in Asia Pacific (2023)

Overall hotel performance across the tracked markets in 2023 are anticipated to continue their recovery, most markets have removed the last of their respective health and travel protocols in the first half of 2023. This includes the muchanticipated release of outbound travel restrictions for Chinese travelers, this includes removal of quarantine requirements, relaxation of outbound group travel to various countries, resumption of foreign tourist visa issuances, and removal of pre-departure COVID-19 Antigen tests requirements. Most markets were expected to recover in domestic travel followed by international, this was clearly reflected by a strong growth in Chinese outbound international flight bookings seen during the National public holidays in Q2.

The top five market growth in hotel performances are Beijing, Taipei, Shanghai, Bali, and Tokyo, while static markets are Maldives and Langkawi. In general, hotel performance in Asia Pacific is forecasted to improve from 2023. Maldives performance is expected to be relatively static for 2023 with average rates expected to soften after a strong rate recovery in 2022 while occupancy levels are expected to remain stable.



Source: HVS Research





Tourism contributed 3.1% to GDP in 2022, down from 4.7% in 2021



1.5% Real GDP growth expected in 2023



9.6 Million international tourist arrivals were recorded in 2022

#### **Highlights**

#### **Latest COVID-19 Updates**

From July 6, 2022, the Australian government has lifted all its COVID-19 entry requirements. All international travelers are permitted to enter Australia regardless of their vaccination status

#### **Infrastructure Projects**

- AUD16 Billion road infrastructure Project of West and Southwestern Sydney by 2023
- AUD5 billion Melbourne Airport Rail Link to connect to entire Victoria state by 2029
- AUD5.3 billion for new Western Sydney Airport, to be operational by 2026 for international, domestic and freight

#### **Notable Transactions**

- 296-key Sheraton Grand Mirage Gold Coast transacted at AUD192 million (AUD649K/key) in May '23
- 220-key Waldorf Astoria Sydney transacted at AUD520 million (AUD2.4 mil/key) in Feb
- 105-key Sir Stamford at Circular Quay (Sydney) transacted at AUD210.5 million (AUD2mil/key) in Jan '23

#### Notable Upcoming Hotel Openings (2023) In Sydney & Melbourne

(Top 3 Largest Inventory)

- W Hotel Sydney, 588 keys
- MOXY Sydney Airport 301 keys
- Meriton Suites 298 keys

#### Demand

In 2022, total overseas arrivals rebounded to 9.6 million international arrivals compared to 700 thousand arrivals in 2021. Domestic arrivals in 2022 expanded to 49 million, more than doubled the domestic traffic in 2021 (23 Million). In reviewing May 2023 YTD Data, the upward trend continues with nearly 7 million overseas arrivals this year compared to 240 thousand in the same period of 2022.



6,096 **Establishments** lun 2023



323,861 Rooms

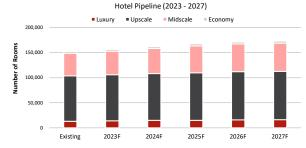
Jun 2023

0.9% Y-o-Y Growth

\*Include non-branded hotels Source: HVS Research

#### Supply

HVS has noted that there will be 122 additional hotels with approximately 20,474 keys by 2027; 21 properties with a total of approximately 4,161 rooms will open by the end of 2023.



\*Exclude non-branded hotels Source: HVS Research

#### **Hotel Performance**

As of YTD May 2023, hotel occupancy in Sydney and Melbourne increased by 19.9 percentage points (p.p.) and 15.6 p.p y-o-y, respectively. Sydney's ADR and RevPAR increased by 16.7% and 59.2% y-o-y. Similarly, Melbourne's ADR and RevPAR increased by 11.7% and 44.7%. Australia has welcomed international travelers since February 2022 which has improved the occupancy and ADR.

#### Occupancy ADR RevPAR SYDNEY 2023F 74% **AUD267 AUD197** 2022 64% **AUD250 AUD160** 2021 38% **AUD191** AUD73 MELBOURNE 70% 2023F **AUD226 AUD159** 60% 2022 **AUD216 AUD130** 2021 37% **AUD156** AUD57

Source: HVS Research

#### Transactions

From 2018 to YTD June 2023, New South Wales has recorded the highest transaction value, amounting to 50% of the total amount in Australia. This is followed by Victoria with 19% and Queensland with 17%. Transaction levels in 2022 recorded a 61% y-o-y increase. As of YTD June 2023, the total transaction volume has reached AUD1.96 billion.

#### Transaction Value Recorded by Region (2018 to YTD Jun 2023)



Source HVS Research





Tourism contributed **3.3%** to GDP in 2022, down from **4.6%** in 2021



**5.0%** Real GDP growth expected in 2023



**2.5 billion** domestic tourists recorded in 2022

#### **Highlights**

#### **Latest COVID-19 Updates**

 Since the end of 2022, the Chinese government has gradually lifted its previous quarantine policy and gradually resumed international entry and exit. From March 15, 2023, all types of visas entering China will be fully processed normally, and Singaporeans do not require a visa if travel is within 15 days from June 2023.

#### **Infrastructure Projects**

- The 14th Five-Year Plan: Digital China Development
  - i. National 5G Network Coverage
  - ii. Big Data Centre
  - iii. Al Implication
- RMB141 billion Chongqing-Kunming High-Speed Railway by 2025
- RMB123 billion Shenzhen Bao'an Airport Third Runway Expansion by 2025

#### **Notable Transactions**

• 631-key Hyatt on the Bund sold for RMB4.5 billion (RMB7.1m/key) in Feb 2022

#### Notable Upcoming Hotel Openings (2023) In Beijing & Shanghai

(Top 3 Largest Inventory)

- Jin Jiang International Hotel Shanghai Lingang, 482 keys
- Somerset Star River Minhang Shanghai,459 keys
- Golden Bridge Harbour Penguin Resort, 372 keys

#### **Demand**

In 2022, international inbound tourist arrivals displayed an 85% decline compared to 2019. Arrivals from Hongkong, Macau, and Taiwan account for 79.3% of the total inbound arrivals. Domestic visitors continue to play a major role as they account for 95.8% of the total visitor arrivals with 1.1% y-o-y growth in 2019. China's domestic tourism is expected to dominate the market even with the international border open. In 2022, more than 2.5 billion domestic tourists were recorded, displaying a 58.7% y-o-y reduction in 2019.



7,337 Star-rated Hotel Establishments Dec 2022



1,114,100 Rooms Dec 2022

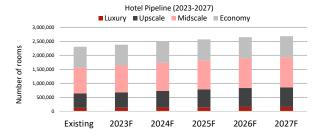


-0.6% Y-o-Y Growth Dec 2022

Source: Ministry of Culture and Tourism of the People's Republic of China

#### Supply

HVS has noted that going forward, there will be 1,979 additional hotels with approximately 385,277 keys in China by 2027; 387 hotels with approximately 79,890 keys in China will be opened by the end of 2023.



\*Exclude non-branded hotels Source: HVS Research

#### **Hotel Performance**

The Chinese market is recovering from the COVID-19 in 2023. As of YTD May 2023, the occupancy in Beijing and Shanghai has increased by 24.0 p.p. and 12.0 p.p. respectively. ADR has also increase for both cities, resulting in a rise in RevPAR for Beijing and Shanghai by 78.9% and 63.3% respectively.

#### Occupancy RevPAR BEIJING 2023F 71% **RMB619 RMB442** 2022 46% **RMB467 RMB288** 2021 55% **RMB526 RMB223** SHANGHAI 70% 2023F **RMB635 RMB444** 52% **RMB471** 2022 **RMB245** 2021 61% **RMB526 RMB321**

#### Transactions

Hotel transactions has peaked in 2018, reaching almost RMB32 billion in total. The transaction volume in 2020 halved with the outbreak of the pandemic, but it has risen back to RMB25 billion in 2021. As of YTD June 2023, 38 transactions were recorded with a total volume of RMB7.7 billion. The RMB4.5 billion sale of Hyatt on the Bund in February 2022 marked the highest sale in China in five years.

Source: HVS Research

35 30 25 20 15 10 5 0 2018 2019 2020 2021 2022 YTD Jun 2023

Transaction Volume Recorded by Year

(2018 - YTD Jun 2023)

Source: RCA Analytics





Tourism contributed **4.5%** to GDP in 2022, up from **3.2%** in 2021



**3.5%** Real GDP growth is expected in 2023



605 thousand international tourist arrivals were recorded in 2022

#### **Highlights**

#### **Latest COVID-19 Updates**

 From February 6, 2023, travelers can visit Hong Kong with no quarantine, isolation or vaccination requirements.

#### **Infrastructure Projects**

- HKD40 billion upgrade by 2030, for HK International Airport Expansion, up to 2030 with Three-runway system, further development of Asia World Expo and HK Port Island Development for logistics, transportation and supporting facilities
- Northern Metropolis Development Strategy: to establish the northern economic belt for new town development and to enhance HK-Shenzhen integration
- HKD110 billion investment for railway network expansions for Northern Link, Tung Chung Line Extension, Tuen Mun South Extension by 2030

#### **Notable Transactions**

- 695-key Pentahotel Hong Kong-Kowloon transacted for HKD2.0 billion (HKD2.9m/key) in Apr 2023
- 546-key The Kimberley Hotel transacted for HKD3.4 billion (HKD6.2m/key) in Mar 2023
- 388-key Hotel Sav transacted for HKD1.6 billion (HKD4.1m/key) in Mar 2022

#### Notable Upcoming Hotel Openings (2023) In Hong Kong

- Kimpton Hong Kong Mariners Club, 492 keys
- Hmlet Portland, 37 keys

#### **Demand**

In the year 2022, the number of visitors to Hong Kong registered a 561% increase, from 91,400 visitors in 2021 to 604,600 visitors in 2022. The continued growth is evident in the YTD May 2023 data, where HK recorded 10.1 million visitors compared to the same period in 2022 with only 35,000 visitors. This is largely attributed to the loosening of restrictions, in December 2022, removing PCR Test requirements for all international arrivals and further removal of quarantine or vaccination requirements from Feb 2023. It is no surprise Mainland visitors significantly contributed to the return of visitors, registering 7.9 million visitors as of YTD May 2023 compared to 26,000 the same period last year. All other markets are registering similar levels of growth, with Short Haul markets taking precedent, including source markets from Philippines, Taiwan, Thailand, and Singapore.



1,666
Establishments
Mar 2023



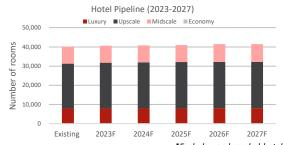
100,712 Rooms Mar 2023

0.01% Y-o-Y Growth Mar 2023

\*Includes non-branded hotels and guesthouses Source: Hong Kong Tourism Board

#### **Supply**

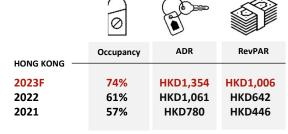
HVS has noted that there will be eleven additional hotels with approximately 2,559 keys in Hong Kong by 2027; seven properties with a total of approximately 1,319 rooms will open by the end of 2023.



\*Exclude non-branded hotels Source: HVS Research

#### **Hotel Performance**

As of YTD May 2023, hotel occupancy in Hong Kong increased by 16.0 p.p. Room rates followed a similar trend with an increase of 30.5%. Resulting in RevPAR increase of 66.7%.



Source: Hong Kong Tourism Board and HVS Research

# Transactions The transaction activity in Hong Kong has been strong between

Kong has been strong between 2018 and 2019, with the highest transaction volume in 2019, largely contributed by the Kimberly Hotel and Inn Hotel Deals. The observed decline in \(\frac{1}{2}\) 2020 and 2021 is largely attributed to the Hong Kong protests and the COVID-19 pandemic. However, YTD June transaction volume is approximately at 75% of 2022's full year of transactions.

\$12.00B \$10.00B \$10.00B \$4.00B \$2.00B \$2.00B \$2.00B

Source: RCA Analytics
MARKET SNAPSHOT: ASIA PACIFIC 2023 | PAGE 7





Tourism contributed 5.9% to GDP in 2022, up from 5.8% in 2021

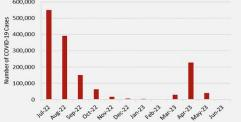


6.5% GDP growth is expected in 2023/24



**6.2 million** international tourist arrivals were recorded in 2022 compared to 1.5 million and 10.9 million in 2021 and 2019, respectively

#### **Highlights** Total Active **COVID-19 Cases** 44,994,619 1,453 600,000 § 500,000



Source: Our World In Data; Indian Ministry of Health; Data as of 12th July 2023

#### **Infrastructure Projects**

- National Infrastructure Pipeline for FY2019-25 with investments worth INR111 trillion (~USD1.5 trillion).
- INR980 billion (~USD12 billion) to increase number of airports from current 148 to 220.
- Capital investment outlay for infrastructure under Union Budget 2023-24 worth INR 10 trillion (~US\$ 122 billion) or approx. 3.3% of GDP.

#### **Notable Transactions**

- MGM Hospital acquired The Palms, Chennai, at USD30 million in Jun 2022
- Vaishnavi Group acquired Hotel Chalukya Bengaluru for undisclosed sum in Nov 2022

#### **Upcoming Hotel Openings (2023)** In New Delhi, Mumbai and Bengaluru

- Ginger, Mumbai, 371 keys
- Moxy, Mumbai, 106 keys
- Hyatt Centric Hebbal, Bengaluru, 168 keys

#### **Demand**

Travel finally made a comeback in 2022. Domestic travel remained the Indian hospitality industry's primary growth engine, as leisure destinations continued to thrive and demand for corporate travel and large-ticket conferences and events gradually improved. India also resumed regular international flights in March 2022, which helped kickstart outbound and inbound travel in the country. As a result, tourist arrivals registered a year-on-year (y-o-y) growth of 305% in 2022.



1,529 **Establishments** Dec 2022



Rooms\* Dec 2022



7.5% Y-o-Y Growth Dec 2022

\*Includes only branded supply; Source: HVS Research

#### Supply

As per HVS estimates, nearly 42,800 additional keys will be added to the supply in India by 2027, of which over 14,000 branded keys are expected to enter the market in 2023. Hoteliers are increasing their focus on leisure destinations, and Tier 3 & 4 cities, due to the significant potential of domestic tourism.

#### **Hotel Performance**

The resurgence of corporate travel, large-ticket conferences, events and weddings has fueled the recovery in commercial markets. New Delhi's hotel occupancy rate increased by 10 percentage points (pp) in YTD June 2023, while occupancy in Mumbai and Bengaluru increased by 8 pp. New Delhi's room rates during the period increased by 40%, while room rates in Mumbai and Bengaluru 2023F increased by 34% and 33%, respectively.

#### NEW DELHI 2022 2021 MUMBAI 2023F 2022 2021 BENGALURU 2022

2021

		Hotel Su	pply* (202	2 - 2027)		
250,000						
200,000						
150,000				-	-	-
100,000	-			-	-	┨
50,000	$\blacksquare$	-		-	-	$\blacksquare$
0		2023F	2024F	2025F	2026F	2027F
		200,000 150,000 100,000 50,000	250,000 200,000 150,000 50,000	250,000 200,000 150,000 100,000 50,000	200,000 150,000 100,000 50,000	250,000 200,000 150,000 50,000

Occupancy ADR RevPAR 73.5% **USD110 USD81** USD86 USD56 65% USD59 USD29 49% 77.5% **USD129 USD100** 74% **USD105 USD78** USD36 USD66 54% 64.3% USD92 USD61 USD75 USD46 61%

USD49

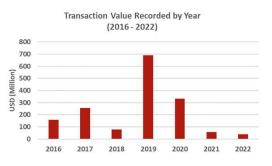
36%

Source: HVS Research

USD17

#### **Transactions**

Deal activity remains lackluster despite several hotel assets for sale in the market. Buyers are back on the table due to improving industry performance, strong hotel demand, and stabilizing cash flows, but owners are torn between selling now and holding on to their assets for future appreciation. A few assets are likely to trade under National Company Law Tribunal (NCLT), but the process has been slow and prone to litigation.



Source: RCA and HVS Research





Tourism contributed 3.9% to GDP in 2022, an increase from 2.4% in 2021



**4.9%** Real GDP growth is expected in 2023



**5.47 million** international tourist arrivals were recorded in 2022

#### **Highlights**

#### **Latest COVID-19 Updates**

 As of 9 June 2023, all COVID-19 health protocols for both domestic and international travellers were removed

#### **Infrastructure Projects**

- IDR14.3 trillion, a 75.8-kilometer, Bawen Yogyakarta Toll Road expected to be completed by 2024
- IDR10.2 trillion, five-year, Indonesia Infrastructure and Finance Compact between the U.S's Millennium Challenge Corporate and the Government of Indonesia
  - Advancing transport and logistics accessibility
  - Access to finance for womenowned/micro-, small and medium enterprises
  - Financial markets development

#### **Notable Transactions**

- 96.9% interest in 272-key Mandarin Oriental Jakarta acquired for IDR1.27 trillion, reflecting hotel value at IDR1.3 trillion (IDR4.8b/key) in June 2023
- 178-key Hotel in South Bekasi acquired for IDR119.9 billion (IDR673.5m/key) in September 2022.

#### Notable Hotel Openings (2023) In Jakarta and Bali

(Top 3 Largest Inventory)

- 25hours Hotel The Oddbird Jakarta (345key)
- Swiss-belhotel Kelapa Gading (316-key)
- Parkroyal Serviced Suites Jakarta (180-key)

#### **Demand**

In 2022, international arrivals had a y-o-y increase of 251.3%. Malaysia remains as the top source market in 2022, contributing 21% to international arrivals. Other top source markets include Singapore, Timor Leste, Australia, and India, contributing 13%, 12%, 11%, and 5% to international arrivals, respectively.

In YTD May 2023, there were 4.1 million international arrivals; a 34% decrease compared to the same period in 2019.



29,742 Establishments Dec 2022



788,982 Rooms Dec 2022



**10%** Y-o-Y Growth Dec 2022

Source: HVS Research

\*Include non-branded hotels Source: Badan Pusat Statistik

#### Supply

HVS has noted that there will be 184 additional hotels with approximately 32,415 keys in Indonesia by 2027; 38 hotels with approximately 6,731 keys will be opened by the end of 2023.

#### **Hotel Performance**

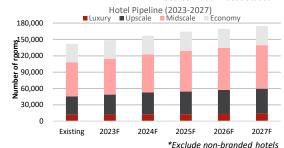
YTD May 2023's occupancy recorded an increase of 2.8 p.p. and 32.9 p.p., compared to YTD May 2022, for Jakarta and Bali, respectively. Similarly, ADR increased by 26.5%, and 65.6%, and RevPAR increased by 33% and 247.4% for Jakarta and Bali, respectively.

This can be attributed to the launch of new direct flight routes and the opening of source market destinations. Moving forward, the hosting of key events such as the FIBA Basketball World Cup, will further increase occupancy.

#### **Transactions**

2021 recorded the highest transaction value of IDR2.31 trillion, despite having only one hotel transaction — Hotel Sofitel Bali Nusa Dua Beach Resort.

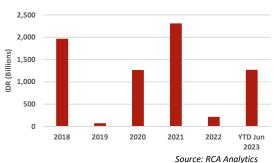
In 2022, there were a total of three transactions amounting to IDR216 billion. In YTD June 2023, there were two transactions, Mandarin Oriental Jakarta (IDR1.27 trillion) and Pullman Jakarta Central Park for an undisclosed amount.



Occupancy ADR RevPAR JAKARTA IDR 980,589 2023F 64% IDR 631,518 IDR 845,540 2022 61% IDR 518,078 2021 50% IDR 676,000 IDR 340,000 BALI 67% IDR 1,941,913 IDR 1,309,324 2023F IDR 1,500,168 IDR 730,935 49% 2022 IDR 925,000 IDR 164,000 2021 18%

Source: HVS Research

Transaction Value Recorded by Year (2018 - YTD Jun 2023)







Tourism contributed 2.0% to GDP in 2022, down from 4.2% in 2021.



1.3% Real GDP growth expected in 2023



3.8 million international tourist arrivals recorded in 2022

#### **Highlights**

#### **Latest COVID-19 Updates**

As of May 8, 2023, international travelers who are entering Japan, are not required to show proof of their vaccination status or COVID-19 results

#### **Infrastructure Projects**

- JPY100 billion expansion of Kansai International Airport in Osaka by 2025
- First phase of the Maglev line by 2027 (Tokyo Shinagawa - Nagoya), 2037 (Nagoya - Shin Osaka)
- JPY276 billion 19.2-Megawatt data center in Osaka, estimated completion July 2024

#### **Notable Transactions**

- 746-key Hyatt Regency Tokyo at Odakyu Century Building acquired at JPY57.1 billion (JPY77m/key) in June 2023
- 1039-key Rihga Royal Hotel in Osaka acquired at JPY55billion (JPY53m/key) in March 2023
- Sotetsu Shimbashi-Inn, Fresa Karasumoriguchi acquired at JPY8.4 billion (JPY38m/key) in March 2023

#### **Notable Upcoming Hotel Openings (2023)** In Tokyo and Osaka

(Top 3 Largest Inventory)

- Mercure Tokyo Haneda Airport, 363 keys
- Hotel Indigo Tokyo Shibuya, 272 keys
- Hotel Metropolitan Tokyo Haneda, 237 keys

#### Demand

In 2022, tourist arrivals increased significantly to 3.8 million arrivals reflecting a gradual recovery to 12% of 2019 level of arrivals. Data available as of YTD 2023 March indicates arrivals have surpassed full year 2022 arrivals with 4.8 million arrivals. Travel restrictions and country lockdown caused by the pandemic has significantly reduced tourist arrivals. South Korea has proven to be the top demographic of visitors, representing 26% in 2022, and 33% in YTD 2023. Taiwan was the runner-up at 9.0% in 2022, and 16% in YTD 2023. All vaccination and testing requirements have been removed as of May 2023, thus allowing for a rebound of visitors.



5.545 **Establishments** Jun 2023



Jun 2023



Y-o-Y Growth Jun 2023

\*Include non-branded hotels

Source: HVS Research

#### Supply

HVS has noted that going forward, there will be 80 additional hotels approximately 16,499 keys in Japan by 2027; 17 hotels with a total of approximately 4,660 keys will be opened by the end of 2023.

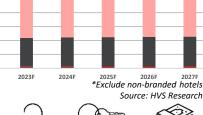
## mber of Existing 2023F 2024 \*Exclude non-branded hotels

Hotel Pipeline (2023-2027)



#### **Hotel Performance**

As of YTD May 2023, Tokyo and Osaka recorded a y-o-y increase in occupancy by 24.2 p.p. and 29.6 p.p respectively; ADR has also increased significantly by 90.8% and 59.2% for Tokyo Osaka, respectively. and Therefore, the RevPAR has subsequently increased by 179.4% and 162.3% for both cities.







rowo.	Occupancy	ADR	RevPAR
гокуо -			
2023F	78%	JPY21,303	JPY16,598
2022	61%	JPY15,146	JPY9,295
2021	39%	JPY12,470	JPY4,797
OSAKA -			
JAKA			
2023F	77%	JPY15,067	JPY11,527
2022	57%	JPY11,710	JPY6,724
2021	34%	JPY8.969	JPY3.019

#### **Transactions**

Transaction values peaked in 2019 at JPY299 billion, contrast to significant declines to JPY96 billion in 2020 due to the pandemic. Transactions in Tokyo continue to dominate, which accounted for 53% of the recorded transactions in YTD June 2023. Two transactions this year accounted for § 77% of the YTD volume, these being the Rihga Royal Hotel (Osaka) sold at JPY55 billion in March and the Hyatt Regency Tokyo, Odakyu Century Building (Tokyo) which sold at JPY57.1 billion.

Source: HVS Research



Source: RCA Analytics





Tourism contributed 3.5% to GDP in 2021, decreased from 2.7% in 2019



1.4% Real GDP growth is expected in 2023



3.2 million international tourist arrivals were recorded in 2022

#### **Latest COVID-19 Updates**

Since May 7, 2023, South Korea has gradually relaxed its travel restrictions, and Visa-free and visa-waiver programs have resumed.

#### Infrastructure Projects

- KRW1.3 trillion development on South Korea's largest commercial data center by 2024 in Incheon Bupyeong-gu
- KRW13.5 trillion construction of major roads and railways including Seoul-Sejong Expressway by 2024
- KRW4.1 trillion expansion New Jeju International Airport by 2025

#### **Notable Transactions**

- 57-key Seoul Hilltop Hotel transacted at KRW106 million (KRW1.8 m/key) in Jun 2022
- 119-key Hotel Prima Seoul, transacted at KRW409 billion (KRW3.4 m/key) in Mar 2022
- 680-key Millennium Seoul Hilton transacted at KRW1.1 trillion (KRW1.6 m/key) in Feb 2022

#### Notable Hotel Openings (2023) In Seoul & Incheon

· Inspire Entertainment Resort, 1100 keys

#### **Demand**

In 2022, international arrivals recorded a 231% increase, from 967,000 in 2021 to 3.2 million in 2022. United States, previously the second top source market, rose to the top source market as China remains its zero Covid policy. United States source market accounts for 19.1% of all international arrivals. This is followed by Japan and China, which contributed to 9.7 % and 7.8%, respectively. To further stimulate the recovery of tourism, the South Korean government has released a five-year plan to achieve the goal of 30 million international visitors by 2027.



415 **Establishments** Jun 2023

#### 105,501 Rooms Jun 2023



3.0% Y-o-Y Growth Jun 2023

#### Supply

HVS has noted that there will be 40 additional hotels with approximately 11,417 keys in South Korea by 2027; three properties with a total approximately 1,717 rooms will open by the end of 2023.

#### Source: HVS Research Hotel Pipeline (2023-2027) ■ Upscale ■ Economy 70,000 60.000 50.000 40.000 ъ 30,000 20,000 10,000 Existing 2023F 2024F 2025F 2026F 2027F \*Exclude non-branded hotels Source: HVS Research

#### **Hotel Performance**

of YTD May occupancy in Seoul and Incheon experienced increase of 16.8 p.p, and increased in room rates of INCHEON & SEOUL

29.1%; with RevPAR increased by 40.3

%. The relaxation of all restrictions by the and the government reopening of its borders to international visitors resulted in the improvement of the hotel performance.

## 2023F 2022 2021

RevPAR ADR Occupancy 72%

60%

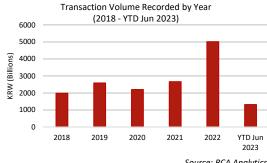
42%

KRW216,344 KRW156,736 KRW185,991 KRW111,672 KRW150,597 KRW63,527

Source: HVS Research

#### **Transactions**

South Korea, especially Seoul, registered high value investment activity in recent years, reflecting a good robust hotel investment market. Transaction value exceeded KRW2 trillion from 2019 and peaked in 2022 with approximately KRW 5 trillion. As YTD June 2023, transactions were recorded with a total volume KRW1.1 trillion.



Source: RCA Analytics



Tourism contributed **4.6%** to GDP in 2022, an increase from **4.1%** in 2021



3.9% Real GDP growth expected in 2023



**10 million** international tourist arrivals recorded in 2022

#### **Highlights**

#### **Latest COVID-19 Updates**

 As of August 2022, visitors to Malaysia are not required to show proof of their vaccination status, nor are they required to undergo a pre-departure COVID-19 test

#### **Infrastructure Projects**

- MYR10 billion four-kilometer Singapore Johor Bahru Rapid Transit System Link project expected to complete by end-2026
- MYR50 million construction of pedestrian skybridge, connecting Coronation Square to JB Sentral Station, expected to commence by 2024
- MYR75 billion 665 kilometers East Coast Rail Link expected completion by 2026

#### **Notable Transactions**

- 299-key Four Points by Sheraton Sandakan transacted for MYR42 million (MYR141k/key) in June 2023
- 238-key Holiday Villa Langkawi transacted for MYR145 million (MYR609k/key) in June 2023
- 398-key Sheraton Imperial transacted for MYR135.9 million (MYR341k/key) in May 2022

#### Notable Upcoming Hotel Openings (2023) In Kuala Lumpur and Langkawi

(Top 3 Largest Inventory)

- Four Points by Sheraton Kuala Lumpur City Centre, 513 keys
- Wanda Realm Resort Langkawi, 350 keys
- Crowne Plaza Kuala Lumpur City Centre, 318 keys

#### **Demand**

In 2022, Malaysia's international arrivals had a 7375% increase from 134,728 international arrivals recorded in 2021. The sharp increase can be attributed to the lifting of Malaysia's COVID-19 entry requirements in 2022.

The top three source markets of 2022 are Singapore (51.9%), Indonesia (14.7%), and Thailand (7.1%). Compared to 2021, while the top three source markets remained the same, Thailand is no longer the top contributor to Malaysia's international arrivals.



999 Establishments Jun 2023



178,623 Rooms Jun 2023

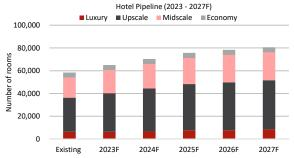


3.8% Y-o-Y Growth Jun 2023

Include non-branded hotels! Source: HVS Research

#### Supply

HVS has noted that going forward, there will be 78 additional hotels with approximately 22,091 keys in Malaysia by 2027; 23 properties with a total of approximately 6,516 rooms is expected to open by the end of 2023.



\*Exclude non-branded hotels Source: HVS Research

#### **Hotel Performance**

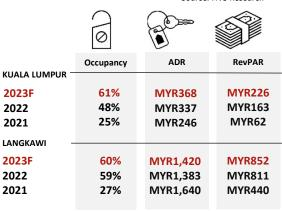
For Kuala Lumpur, compared to YTD May 2022, YTD May 2023 recorded increases of 22.9 p.p. for occupancy, 25.7% for ADR, and 106.2% for RevPAR.

Compared to Kuala Lumpur, the limited flight availability in Langkawi, along with the opening of alternative resort destinations, would restrict Langkawi's occupancy growth in 2023.

#### **Transactions**

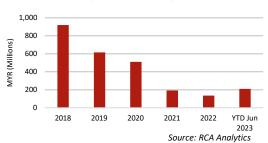
In the past five years, both transaction value and number of transactions have been on a decline.

In 2022, there was only one hotel transaction, which amounted to MYR135 million. In YTD June 2023. transactions included. Century One Helang hotel Langkawi (MYR22.5m), Holiday Villa Langkawi (MYR145m), and **Points** by Sheraton Four Sandakan (MYR42.3m).



Source: HVS Research

Transaction Value Recorded by Year (2018 - YTD Jun 2023)







Tourism contributed 58.3% to GDP in 2022, an increase from 44.6% in 2021



12.8% Real GDP growth is expected in 2023



1.67 million international tourist arrivals were recorded in 2022

#### **Highlights**

#### **Latest COVID-19 Updates**

As of 13 March 2022, Maldives removed all COVID-19 travel restrictions

#### **Infrastructure Projects**

- USD500 million Greater Male Connectivity Project
  - December 2023: Male Villimale bridge
  - 2024: Gulhifalhu Thilafushi link
- USD136 million expansion of Hanimaadhoo International Airport expected to completed by 2024
- USD29 million expansion of Gan International Airport expected to be completed by 2025
- Development four airports; Makunudhoo in Haa Dhaalu Atoll, Bilehfahi in Shaviyani Atoll, Thulhaadhoo in Baa Atoll, and Vilufushi in Thaa Atoll, to commence in 2023

#### **Notable Transactions**

- 120-key Amari Havodda Maldives acquired for USD60 million (USD500k/key) in July 2023
- 77-key W Maldives acquired for USD80 million (USD1m/key) in June 2022
- 176-key Sheraton Maldives Full Moon Resort and Spa acquired for USD75 million (USD426k/key) in June 2022

#### Notable Upcoming Hotel Openings (2023) In the Maldives

- Amari Raaya Maldives, 200 keys
- Avani+ Fares Maldives Resort, 176 keys (Opened in April 2023)
- SO Maldives, 80 keys

#### Demand

In 2022, international arrivals recorded a 26.7% y-o-y growth compared to 1.3 million international arrivals in 2021. In YTD May 2023, there was 809,244 international arrivals; a 15.2% increase compared to the same period in 2022.

In 2022, the top three source markets of Maldives were India (14.4%), Russia (12.1%), and Germany (10.7%).



1,230 **Establishments** May 2023



61,279

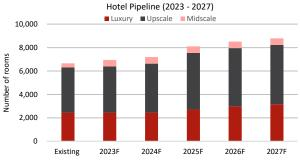


5.6% Y-o-Y Growth May 2023

\*Include non-branded hotels Source: Maldives Ministry of Tourism

#### Supply

HVS has noted that there will be 18 additional hotels with approximately 2,127 keys in the Maldives by 2027; two properties with a total of approximately 280 rooms will open by the end of 2023.



\*Exclude non-branded hotels Source: HVS Research

#### **Hotel Performance**

As of YTD May 2023, Maldives saw a 1.6 p.p. decrease in occupancy while ADR and RevPAR decreased by 2.2% and 4.4%, when compared to the same period in 2022.

This can be attributed to the introduction of new supply, along with the opening of other resort destinations.

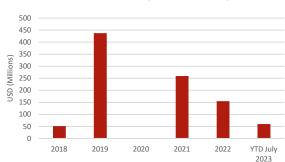
#### **Transactions**

From 2018 to YTD July 2023, Maldives has recorded a total transaction value of approximately USD963 million. 2019 recorded the highest transaction value and number of transactions, amounting to USD437.5 million from transactions. In YTD July 2023, only Amari Havodda Maldives was transacted for USD60 million.



Source: HVS Research

Transaction Value Recorded By Year (2018-YTD July 2023)



Source: RCA Analytics





Tourism contributed 2.1% to GDP in 2022, up from **1.2%** in 2021



2.5% Real GDP growth is expected in 2023



230 thousand international tourist arrivals were recorded in 2022

#### **Highlights**

#### **Latest COVID-19 Updates**

Due to the effective control of the epidemic, Myanmar resumed entry of international commercial flights from 17 April 2022, and immediately announced the shortening of the quarantine time for inbound personnel

#### **Infrastructure Projects**

Opening of the Hanthawaddy International Airport in Bago Region; 77 kilometers north of Yangon. The new airport will have the capacity to handle 12 million visitors, scheduled to open in 2027.

#### **Notable Transactions**

- 50% interest in 32-key The Strand Yangon acquired at USD358k, reflecting the hotel value at USD717k (USD22k/key) in May
- 50% interest in 211-key Inva Lake Hotel acquired at USD2.4 million, reflecting the hotel value **USD4.8** million at (USD22k/key) in May 2019
- 50% interest in 85-key Hotel G Yangon acquired at USD953k, reflecting the hotel value at USD1.9 million (USD22k/key) in May 2019

#### **Notable Upcoming Hotel Openings** (2023) In Myanmar

- Centra by Centara Hotel Thiri Hpa-An, 77 kevs
- Sheraton Yangon Hotel, 375 keys
- Westin Yangon, 371 keys

#### **Demand**

In 2022, international arrivals recorded a 75.5% increase, from 131 thousand in 2021 to 230 thousand in 2022. Thailand is the top source market and it accounted for 41% of all international arrivals. This is followed by China and Korea, which contributed 2 % and 4% respectively. On April 17, 2022, Myanmar authorities lifted the flight ban and officially opened international commercial passenger flights to stimulate the revival of tourism. On May 20, Myanmar's Ministry of Foreign Affairs reinstated electronic tourist visas, which foreign travelers can apply for online.



163 Establishments June 2023



16,380 Rooms June 2023

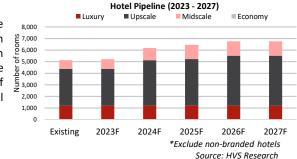


0.0% Y-o-Y Growth June 2023

\*Include non-branded hotels Source: HVS Research

#### Supply

HVS has noted that there will be fifteen additional hotels with approximately 2,882 keys in Myanmar by 2027; three properties with a total of approximately 823 rooms will open by the end of 2023.



#### **Hotel Performance**

As of YTD May 2023, with the relaxation if entry requirements, hotel occupancy and average MYANMAR rate in Myanmar observed a 4.4 and 11.4% increase p.p. respectively. Therefore, the RevPAR in Myanmar has increased 29.3%.





Source: HVS Research

#### **Transactions**

There is limited information on hotel transactions in Myanmar. In 2019, there were three recorded transactions in Yangon with a total transaction volume of USD3.6 million. In 2020, no hotel transactions were recorded, largely attributed to the coronavirus pandemic. Similarly in 2021, 2022 and 2023, no hotel transactions were recorded and it is expected that foreign direct investment will continue to dwindle due to the military coup of Myanmar. Five hotel development projects that are expected to open within 2022 and 2023 have been deferred.





Tourism contributed **5.9%** to GDP in 2022, down from **9.0%** in 2021



1.0% Real GDP growth is expected in 2023



**1.4 million** international tourist arrivals were recorded in 2023

#### **Highlights**

#### **Latest COVID-19 Updates**

 Most COVID-19 rules were removed on 13 September 2022, including vaccination and testing requirements.

#### **Infrastructure Projects**

- NZD3.4 billion City Link Rail in Auckland by 2024
- NZD1.8 billion Auckland Light Rail to link CBD to Auckland Airport by 2024
- NZD1.85 billion East West Link for improved transport connection by 2025
- NZD3.9 billion Auckland Airport Expansion with new domestic terminal by 2028/29

#### **Notable Transactions**

- 106-key Econo Lodge City Central in Auckland, sold for NZD21.5 million (NZD203k/key) in Mar 2023
- Mount Cook NZ Hotel Portfolio, total of 218 units for an undisclosed amount, in Mar 2023
- 286-key Stamford Plaza Auckland, sold for NZD170 million (NZD594k/key) in Dec 2022

# Notable Upcoming Hotel Openings (2023) In Auckland

- Pullman Auckland Airport (313 keys)
- Hotel Grand Chancellor Auckland (191 keys)
- Intercontinental Auckland (139 keys)

#### **Demand**

Total tourist arrivals amounted to approximately 1.4 million in 2022, a 593% increase compared to 2021 due to the prolonged closed borders. Given Australia's proximity to New Zealand, tourists from Australia remain the top source market, accounting for 58% of total arrivals in 2022. Conversely, arrivals from China, the second-largest source market in 2019, became the eighth largest source market in 2022. In 2022, New Zealand announced NZD54 million Innovation Program for Tourism recovery. The program's focus is to drive a regenerative, low-carbon, productive, and innovative tourism sector, improving the sector's resilience, promoting and protecting social and cultural values to Māori. As of YTD May 2023, there were 1,184,739 total tourist arrivals, a 618% increase compared to the same period last year.



1,691
Establishments
Jun 2023



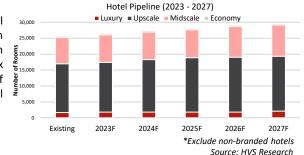
61,297 Rooms Jun 2023

0.5% Y-o-Y Growth Jun 2023

\*Include non-branded hotels Source: HVS Research

#### Supply

HVS has noted that there will be 26 additional hotels with approximately 5,428 keys in New Zealand by 2027; Six properties with a total of approximately 865 rooms will open by the end of 2023.

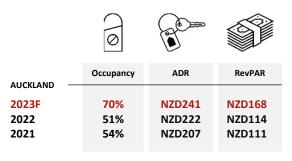


#### **Hotel Performance**

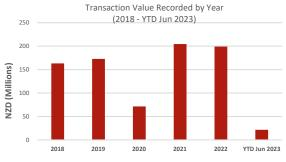
As of YTD May 2023, Auckland's occupancy recorded a y-o-y increase of 24.1 p.p. ADR increased by 19.5%, which resulted in a 83.1% increase in RevPAR. The increase in RevPAR may attributed to the reopening of borders and investments the into country's Tourism Recovery program.

#### **Transactions**

2021 and 2022 transaction values rebounded, after slowed activity in 2020 due to COVID-19. Zealand New registered only two transactions in 2020 but increased to eleven transactions in 2021, similar to 2018. While 2022 had four transactions, volumes were similar to 2021 with the large transaction of Stamford Plaza Auckland for NZD170 million.



Source: HVS Research



Source: RCA Analytics





Tourism contributed 17.3% to GDP in 2022, up from 10.4% in 2019



**6.8%** Real GDP growth expected in 2023



**2.65 million** international tourist arrivals recorded in 2023

#### **Highlights**

#### **Latest COVID-19 Updates**

 As of 13 March 2022, Philippines removed all COVID-19 travel restrictions

#### **Infrastructure Projects**

- PHP57 billion Clarin Bridge in Bohol Province by 2022
- PHP740 billion Bulacan Airport by 2025, backed by San Miguel Corporation
- PHP357 billion Metro Manila Subway Project by 2025, backed by Japan

#### **Notable Transactions**

- 245-key Red Planet The Fort transacted for PHP469 million (PHP1.9m/key) in August 2022
- 370-key New World Manila Bay Hotel transacted for an undisclosed price in April 2019

#### Notable Upcoming Hotel Openings (2023) In Metro Manila

- Quest Cubao, 240 keys
- Somerset Valero Makati, 184 keys
- Novotel Suites Manila At Acqua, 152 keys

#### **Demand**

In 2022, 2.65 million international tourist arrivals was recorded in Philippines, but it has not returned to pre-COVID levels. USA remained as the top source market, represented 19.1% market share. Korea and Australia were the second and third top source market accounting for 9.17% and 5.9% of the total visitors to the Philippines respectively. After the Ministry of Tourism issued a recovery plan for 2022, the Philippines' tourism industry received a significant boost in 2023, and the impact of the epidemic on the tourism industry was gradually mitigated.



817 Establishments Jun 2023



103,081 Rooms Jun 2023

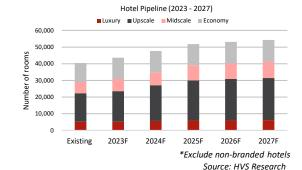


13.9% Y-o-Y Growth Jun 2023

Include non-branded hotels Source: HVS Research

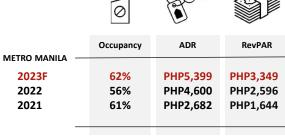
#### Supply

HVS has noted that going forward, there will be 90 additional hotels of approximately 19,413keys in the Philippines by 2027. with 21 hotels and 5,227 rooms opening in 2023.



#### **Hotel Performance**

As of YTD May 2023, Manila recorded an increase in occupancy of 8.9 p.p, while ADR increased by 42.0% y-o-y. This resulted in the increase in RevPAR of 65.9%. The opening of international borders together with the pent-up demand have helped to improve the overall hotel performance.



Source: HVS Research

#### **Transactions**

In 2019, we noted two hotel acquisitions by Hong Kong-based International Entertainment Corporation; the 370-key New World Manila Bay Hotel that was sold for an undisclosed amount, and the 159-key Go Hotels Cubao that was sold for PHP411 million. In 2020 ,2021 2022 and YTD June 2023, no transaction was recorded in Philippines. This is largely attributed to the coronavirus pandemic and terrorism activities within the country.





Tourism contributed **6.8%** to GDP in 2022, an increase from **3.9%** in 2021



1.0% Real GDP growth is expected in 2023



**6.3 million** international tourist arrivals were recorded in 2022

#### **Highlights**

#### **Latest COVID-19 Update**

 As of 13 February 2023, all COVID-19 border restrictions in Singapore were lifted.

#### **Infrastructure Projects**

- Expected completion of the Thomson-East Coast MRT Line by 2025
- Construction of Changi Airport Terminal 5 will begin in 2025 and is expected to be operational by mid-2030s
- New Science Centre Singapore in Jurong Lake District expected to open in 2027
- Minion Land, in Universal Studios Singapore, set to open in 2024

#### **Notable Transactions**

- 542-key PARKROYAL on Kitchener Road for SGD525 million(SGD968,635/key) in July 2023
- 50% interest in 25-key Amber Hotel Katong acquired for SGD23.3 million, reflecting hotel value at SGD46.6 million (SGD1.8 million/key) in January 2023
- 78-key 12 On Shan for SGD86.5 million (SGD1.1 million/key) in July 2022

#### **Notable Upcoming Hotel Openings (2023)**

(Top 3 Largest Inventory)

- 8 Club Street Hotel, 900 keys
- · Short Street Hotel, 500 keys
- Pullman Singapore Hill Street, 350 keys

#### **Demand**

In 2022, visitor arrivals recorded a y-o-y increase of 1810.5%. YTD June 2023 observed 6.28 million arrivals, a 317.8% increase compared to the same period in 2022.

In 2022, the top five source markets were Indonesia (18%), India (11%), Australia (9%), Malaysia (9%), and Philippines (6%). Compared to 2021, while Indonesia, India, and Malaysia remained part of the top source markets, China and Bangladesh are no longer top contributors to Singapore's international arrivals. Instead, Philippines and Australia have emerged as new top source markets.



255 Establishments May 2023



62,962 Rooms May 2023

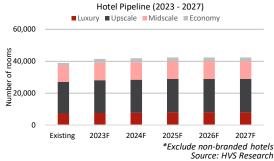


2.4% Y-o-Y Growth May 2023

\*Include non-branded hotels Source: Singapore Tourism Board

#### Supply

HVS notes that there will be 14 additional hotels with 3,394 keys in Singapore by 2027, including eight hotels with 2,453 keys opening in 2023.



## **Hotel Performance**

Compared to YTD May 2022, in YTD May 2023, there were increases of 10.6 p.p. for occupancy, 61.8% for ADR, and 89% for RevPAR.

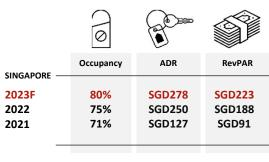
The increases can be attributed to the launch of new flight routes. Moving forward, with key events in 2H2023, such as the F1 Singapore Grand Prix, it is forecasted for Singapore to achieve higher growth.

#### **Transactions**

In the past five years, while 2019 recorded the highest transaction value, 2022 recorded the highest number of hotel transactions.

- In 2019, ten hotels were transacted at SGD1.99 billion.
- In 2022, 15 hotels were transacted for a total of SGD1.27 billion.

In YTD July 2023, there were two hotel transactions – Amber Hotel Katong and Parkroyal on Kitchener Road for a total of SGD548 million.



Source: HVS Research



Source: RCA Analytics





Tourism is estimated to contribute 2.2% to GDP in 2022, up from 2.1% in 2021



2.0% Real GDP growth expected in 2023



**900 thousand** international tourist arrivals recorded in 2022

#### **Highlights**

#### **Latest COVID-19 Updates**

 As of March 9, 2023, Taiwan will only restrict entry of patients with serious diseases.

#### **Infrastructure Projects**

- NTD45 billion Taiwan Taoyuan International Airport Terminal 3 is expected to complete construction by 2026
- NTD61.8 billion High Speed Railway Extension to Pingtung County by 2029

#### **Notable Transactions**

- 60-key Diary of Ximen Hotel in Taipei was transacted at NTD258 million (NTD4.3m/key) in Jan 2023
- 257-key Ambassador Hotel Hsinchu in Hsinchu City was transacted at NTD5.8 billion

#### Notable Upcoming Hotel Openings (2023) In Taipei

(Top 3 Largest Inventory)

- Hotel Indigo Qingcheng Mountain, 241 keys
- Park Hyatt Taipei, 178 keys
- Ibis Taipei National Taiwan University, 58 keys

#### **Demand**

In 2022, with the gradual end of COVID-19, Taiwan's tourism market gradually recovered. This led to a 542.9 per cent increase in international arrivals. In 2022, Vietnam was the first top source market for Taiwan, representing 22% of the total market share, followed by Indonesia and China, with 10% and 9% of the total market share, respectively. Taiwan reopened its border to international travellers in July 2022, allowing business and leisure travellers to enter Taiwan, but quarantine is still required.



397
Establishments
Jun 2023



63,710 Rooms Jun 2023



0.3% Y-o-Y Growth Jun 2023

\*Include non-branded hotels Source: HVS Research

#### ----

## Supply

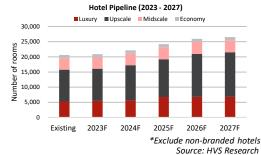
HVS has noted that going forward, there will be 31 additional hotels with approximately 6854 keys in Taiwan by 2027; three properties with a total of approximately 657 rooms will open by the end of 2023.

#### **Hotel Performance**

As of YTD May 2023, hotel occupancy in Taipei has increased 86.1 p.p y-o-y. Similarly, ADR increased by 39.1%, which has resulted in an increase in RevPAR by 146.1%. The performance can be attributed to the increase in global travel demand due to Taiwan's gradual border reopening policy.

#### **Transactions**

Transaction value in Taiwan in June 2023 remains relatively stagnant compared to the highest record of NTD36.8 billion in 2020. Investment activities were mainly transacted outside of Taipei, with only four transactions in Taipei in 2022 and one in YTD June 2023.









	Occupancy	ADR	RevPAR
TAIPEI –			
2023F	67%	NTD5,545	NTD3,712
2022	46%	NTD4,213	NTD1,934
2021	30%	NTD3,784	NTD1,218

Source: HVS Research

Source: RCA Analytics
MARKET SNAPSHOT: ASIA PACIFIC 2023 | PAGE 18





Tourism contributed **10.1%** to GDP in 2022, an increase from **5.8%** in 2021



3.8% Real GDP growth expected in 2023



**11.1 million** international tourist arrivals recorded in 2022

#### **Highlights**

#### **Latest COVID-19 Updates**

 As of 9 January 2023, visitors to Thailand are not required to show proof of their vaccination status or COVID-19 test results

#### **Infrastructure Projects**

- USD1 billion Don Mueang Airport expansion expected to complete by 2029
- THB224.5 billion Don Mueang Suvarnabhumi – U-Tapao high-speed rail expected to complete by 2029
- THB290 billion transformation of U-Tapao Airport construction expected to begin in 2023

#### **Notable Transactions**

- 257-key Westin Siray Bay Resort & Spa Phuket acquired at THB 2.4 billion (THB9.5m/key) in November 2022
- 456-key Grand Mercure Windsor Bangkok acquired at THB3.1 billion (THB6.9m/key) in November 2022
- 123-key Dhara Dhevi acquired at THB2 billion (THB16.3m/key) in April 2022

#### Notable Upcoming Hotel Openings (2023) In Bangkok & Phuket

(Top 3 Largest Inventory)

- Moxy Bangkok Ratchaprasong, 504 keys
- Courtyard by Marriott Bangkok Suvarnabhumi Airport, 450 keys
- Ramada Phuket, 426 keys

#### **Demand**

In 2022, international arrivals had a y-o-y increase of 2507%. In YTD May 2023, international arrivals increased by 714% y-o-y with 10.6 million visitors compared to 1.3 million visitors YTD May 2022.

The top three source markets in Thailand are Malaysia (17.5%), India (8.9%), and Singapore (5.5%). Compared to 2021, Malaysia has overtaken India to be Thailand's top source market.



1,976
Establishments
Jun 2023



271,152 Rooms

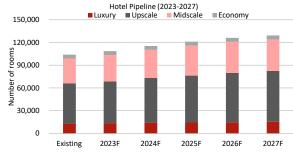


4.2% Y-o-Y Growth Jun 2023

\*Include non-branded hotels Source: HVS Research

#### Supply

HVS has noted that going forward, there will be 110 additional hotels with approximately 25,521 keys in Thailand by 2027; 21 properties with a total of approximately 4,627 rooms will open by the end of 2023.



\*Exclude non-branded hotels Source: HVS Research

#### **Hotel Performance**

Compared to YTD May 2022, YTD May 2023 recorded increases of 27.8 p.p. and 32.3 p.p. for occupancy, in Bangkok and Phuket, respectively. Similarly, ADR increased by 56.9% and 38.7%, while RevPAR increased by 161.9% and 150.6%, in Bangkok and Phuket, respectively.

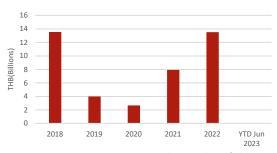
#### **Transactions**

There were a total of 32 transactions recorded from 2018 to YTD June 2023. 2022 recorded a transaction value of THB13.53 billion from eleven transactions, the highest number of transactions in the past five years. In YTD June 2023, there were three transactions at undisclosed amounts - Ibis Hua Hin, Ibis Phuket Kata, and Ibis Styles Krabi Ao Nang.

#### ADR RevPAR Occupancy BANGKOK 2023F 71% THB3.995 THB2.817 THB3,266 THB1,805 2022 55% **THB530** 25% THB2,108 2021 PHUKFT 2023F 69% THB5,000 THB3,433 2022 48% THB4,268 THB2,046 17% 2021 THB3,114 **THB534**

Source: HVS Research

Transaction Value Recorded by Year (2018-YTD Jun 2023)



Source: RCA Analytics





Tourism contributed 4.3% to GDP in 2022, an increase from 2.6% in 2021



**4.8%** Real GDP growth expected in 2023



**3.4 million** international tourist arrivals recorded in 2022

#### **Highlights**

#### **Latest COVID-19 Updates**

 As of 15 May 2023, Vietnam lifted all its COVID-19 entry requirements

#### **Infrastructure Projects**

- VND420 trillion airport agenda where by 2030, Vietnam will have a total of 30 airports (14 international and 16 domestic airports) with priority given to Noi Bai International Airport in Hanoi and Long Thanh International Airport (LTIA) in HCMC
- Construction of roads at VND2.63 trillion by 2025, connecting National Highway 51 – LTIA and HCMC – Long Thanh-Dau Giay Expressway – Road No. 1 (National Highway 51 – LTIA)
- Construction of a 31.85km road (USD34.5 million) by November 2025 to enhance connectivity between the Central and Central Highlands regions

#### **Notable Transactions**

- 364-key Somerset Metropolitan West Hanoi acquired at VND2.1 trillion (VND5.8b/key) in August 2021
- 70% interest in 90-key Somerset West Lake (Hanoi) acquired at VND0.23 trillion, reflecting hotel value at VND0.33 trillion (VND3.6b/key) in October 2019
- 75% interest in 318-key Intercontinental Hanoi West Lake Hotel acquired at VND2.91 trillion, reflecting hotel value at VND3.89 trillion (VND12.2b/key) in May 2019

# Notable Upcoming Hotel Openings (2023) In Hanoi & HCMC

(Top 3 Largest Inventory)

- L7 West Lake Hanoi by Lotte, 264 keys
- The Okura Prestige Saigon, 250 keys
- Hilton Saigon, 236 keys

#### **Demand**

In 2022, there were 3.4 million international arrivals, an 81% decrease when compared to 2019. In YTD June 2023, there were 5.57 million international arrivals, a 1249% increase from YTD June 2022. Moreover, YTD June 2023's international arrivals are 64% higher than the recorded international arrivals in 2022.

According to the National Assembly of Vietnam, as of 15 August 2023, a visitor's e-visa will be valid for 90 days, instead of 30 days, with multiple entries permitted. Moreover, visitors from visa-exempted countries will be permitted to stay in Vietnam for 45 days, an increase from 15 days. This will encourage international tourists to visit Vietnam.



1,368
Establishments



165,871 Rooms Jun 2023

20.2% Y-o-Y Growth Jun 2023

\*Include non-branded hotels Source: HVS Research

#### Supply

HVS has noted that moving forward, there will be 182 additional hotels with approximately 61,912 keys in be opened by the end of 2023.

# Hotel Pipeline (2023-2027) 140,000 120,000 80,000 60,000 Existing 2023F 2024F 2025F 2026F 2027F \*Exclude non-branded hotels Source: HVS Research

Occupancy ADR RevPAR HANOI 2023F VND2.7M **VND1.7M** 66% 2022 48% VND2.5M VND1.2M 2021 31% VND2.2M VND672K HCMC 2023F VND2.6M VND1.6M 63% 2022 48% VND2.3M VND1.1M 2021 28% VND1.6M VND447K

Source: HVS Research

#### **Hotel Performance**

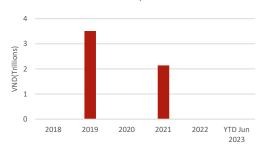
YTD May 2023's occupancy recorded increases of 25.6 p.p and 29 p.p, in Hanoi and HCMC respectively, compared to YTD May 2022. Similarly, ADR increased by 19.7% and 34.8%, while RevPAR increased by 105.8% and 151.2%, for Hanoi and HCMC respectively.

This can be attributed to the launch of new direct flight routes.

#### **Transactions**

2018, there recorded transaction at an undisclosed amount. 2019 recorded the highest number of transactions at four, for VND3.5 trillion. 2020 and 2022 had no transactions. 2021 had two transactions, Somerset West Metropolitan West Hanoi (VND2.1 trillion), and V Tower (Serviced Apartment) at an undisclosed amount. In YTD June 2023, Capri by Fraser Ho Chi Minh and Ibis Saigon South were transacted at undisclosed amounts.

Transaction Value Recorded by Year (2018-YTD Jun 2023)



Source: RCA Analytics





Superior Results
Through Unrivaled
Hospitality Intelligence.

Everywhere.

## **About HVS**

HVS is the world's leading consulting and valuation services organisation focused on the hotel, restaurant, shared ownership, gaming, and leisure industries. Established in 1980, the company performs more than 4,500 assignments per year for virtually every major industry participant. HVS principals are regarded as the leading professionals in their respective regions of the globe. Through a worldwide network of 50 offices staffed by more than 250 experienced industry professionals, HVS provides an unparalleled range of complementary services for the hospitality industry. For further information regarding our expertise and specifics about our services, please visit hvs.com.

# Superior Results through Unrivalled Hospitality Intelligence. *Everywhere*.

HVS ASIA PACIFIC has worked on a broad array of projects that include research studies, valuations, feasibility studies, operator search and management contract negotiation, testimony and litigation support services, asset management, and investment advisory for hotels, resorts, serviced residences, branded residences, golf courses, country clubs, marinas and cruise terminals. HVS Asia Pacific has offices in Hong Kong, Mumbai, New Delhi and Singapore. HVS publishes a wide range of leading research reports, articles and surveys, which can be downloaded from our online library (HVS.com/Library).

#### About the Authors



Hok Yean Chee is the President of HVS - Asia Pacific. She has over 35 years of experience in more than 30 markets across 23 countries in Asia Pacific, providing real estate investment advisory services for a wide spectrum of property assets. Her forte lies in providing investment advisory on hotels and serviced apartments, including brokerage, strategic analyses,

operator search, market feasibility studies, valuations and litigation support. hychee@hvs.com

Notable contributions were made by :

For Asia Pacific: <u>Ho Mei Leng</u>, Adrian Lee, Jackson Wang, and Michelle Soputan.

For India: Mandeep S. Lamba, Akash Datta, and Dipti Mohan