

HVS MARKET PULSE: BANGKOK, THAILAND

Pawinee Chaisiriroj Manager

Paola Orneli Bock Vice President





Bangkok, located in the central region of Thailand, is the county's political and commercial centre and has been the official capital city since 1782. Bangkok is also the main gateway city to Thailand and serves as an aviation hub for the region. The city attracts international and regional markets through a combination of cultural charm and modern shopping centres, appealing to a wide range of travellers. The following article gives a brief overview of Bangkok, its different sub-markets, its tourism industry, and the recent dynamics of the local lodging market.

LUMPINI PARK, BANGKOK



Bangkok Overview

Bangkok comprises an area of 1,569 square kilometres and has a registered population of approximately 5.7 million. The Bangkok Metropolitan Area, which includes Bangkok, Samut Prakan, Nonthaburi, Pathum Thani, Nakhon Pathom and Samut Sakhon, occupies a total area of 7,762 square kilometres or 1.5% of the total land area of Thailand. It has a registered population of approximately 10.7 million. Bangkok Metropolitan Area accounts for a significant portion of the national GDP.

FIGURE 1: HISTORICAL AND FORECAST ECONOMICAL INDICATORS - THAILAND

	2012	2013	2014	2015	2016	2017E	2018F	2019F	2020F
GDP growth (% real change pa)	7.2	2.7	1.0	3.0	3.3	3.3	4.0	3.5	2.3
CPI change (%)	3.0	2.2	1.9	-0.9	0.2	0.7	1.3	1.7	1.4
Population (million)	67.8	68.1	68.4	68.7	68.9	69.0	69.2	69.3	69.4
GDP per head (US\$)	5,856	6,163	5,951	5,847	5,981	6,596	6,966	7,037	7,054
Exchange rate : THB:US\$ (avg)	31.1	30.7	32.5	34.2	35.3	33.9	33.4	34.4	35.3
Lending Interest rate (%)	5.2	5.1	5.0	4.7	4.5	4.4	4.5	4.7	4.7

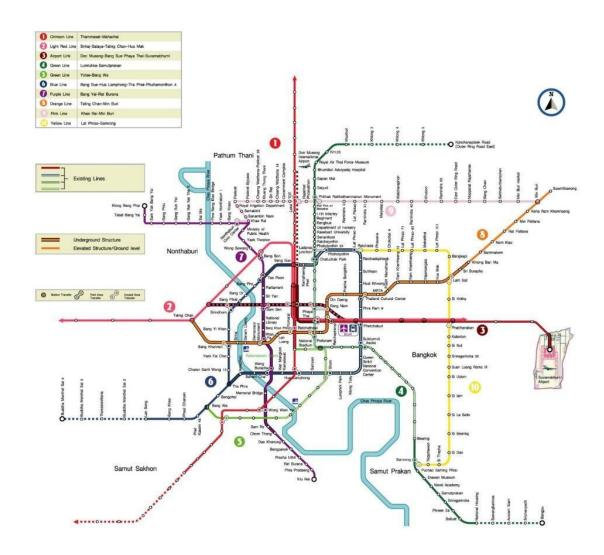
Source: Economist Intelligence Unit, April 2018

Bangkok can be divided into four main districts: Sukhumvit, Silom/Sathorn, Riverside, and Historic Bangkok. The Sukhumvit area, with its plethora of malls, office complexes, attractions and food and beverage venues, is a prime area for hotels. The area along Sathorn and Silom Road is considered to be the traditional central business district of Bangkok, while the Riverside area, along the Chao Phraya river is popular amongst European tourists for its proximity to cultural attractions and the Historical District of Bangkok. Outside of the city centre, various upcoming business districts are found, including Northern Bangkok and Bang Na.



Bangkok's Infrastructure

FIGURE 2: MASTERPLAN OF THE EXPANSION OF BANGKOK MASS TRANSIT SYSTEMS



Source: Mass Rapid Transit Master Plan

Bangkok is the hub of transportation connections in Thailand. The city enjoys a good transportation infrastructure including the country's central train station, two international airports, the Bangkok Mass Transit System (BTS) the Metropolitan Rapid Transit (MRT), port and road networks. The BTS currently has 35 stations on two lines: the Sukhumvit Line and Silom Line; the MRT has 34 stations on two lines: the Blue Line and the Purple Line. There are plans to further expand both the MRT and the BTS as well as to add new lines to ameliorate connectivity within the wider city and ease the heavy traffic congestion.

Plans are currently underway for a number of high-speed rail lines (HSR) in collaboration with China and Japan in an effort to promote sustainable development in infrastructure as well as focussing on energy-efficient rail transportation. The first phase of the North-eastern HSR will link Bangkok with Nakhon Ratchasima province over a 252-kilometre long track, which is



expected to be operational in 2021. The Northern HSR is expected to cover a total distance of 670 km connecting Bangkok and Chiang Mai over two phases. The Eastern Economic Corridor (EEC) Board has also approved a high-speed rail project connecting Don Mueang, Suvarnabhumi and U-Tapao airports. Spanning a distance of 220 kilometres, the project is estimated to cost 200 billion baht and will allow commuters to travel the total distance in just 60 minutes.

Furthermore, Bang Sue Grand Central station in Bangkok is currently under construction and is set to replace the current central station at Hua Lamphong upon its completion, and become the largest railway station in South East Asia with a total of 26 platforms. Bang Sue will connect to the MRT transit line and a number of mass transit routes including SRT Dark Red Line, SRT Light Red Line, Airport Rail Link, and the four major train lines.

Bangkok Airports

Bangkok is served by two international airports, namely Suvarnabhumi International Airport (BKK) and Don Mueang International Airport (DMK). BKK serves as the main international airport of Bangkok, while DMK is the hub for domestic and regional low cost carriers. BKK featured an initial capacity of 45 million passenger movements per annum, which is anticipated to reach 60 million passenger movements in 2019 and 90 million passenger movements by 2021. DMK currently has a capacity of approximately 37 million passengers per annum and the capacity to handle 650-680 flights per day. Airports of Thailand has recently approved the budget for the third phase expansion of DMK, which will see its capacity increase to 40 million passengers per annum by 2025. Total passenger movements at both airports in the year-to-date June 2018 were higher than the same period of the previous year, registering a growth of 7.1%. Furthermore, as part of the plans for the Eastern Economic Corridor (EEC), the Thai government plans to transform the U-Tapao Rayong-Pattaya International Airport (UTP), located approximately 140 km southeast of Bangkok, into Bangkok's third airport.

120,000,000 25% 100,000,000 20% assenger Movements 80,000,000 15% 10% 60,000,000 40,000,000 5% 20,000,000 0% 0 -5% 2017 2010 2011 2012 2013 2014 2015 2016 Don Mueang Suvarnabhumi % Change

FIGURE 3: PASSENGER MOVEMENTS AT SUVARNABHUMI INTERNATIONAL AIRPORT AND DON MUEANG INTERNATIONAL AIRPORT

Source: Department of Tourism



Guest Arrivals at Accommodations

Despite several crises, the number of guest arrivals in Bangkok grew by 10% per annum from approximately 11 million to 30.6 million arrivals between 2008 and 2016. Over this period, 2009 was the only year when the number of guest arrivals to Bangkok declined. This was mostly the result of the 2008 Global Financial Crisis. The number of guest arrivals stagnated in 2014 as a result of the political demonstrations that took place in Bangkok at that time. However, growth resumed in 2015 and 2016. In 2016, the number of guest arrivals surpassed the 30 million marks for the first time, closing at 31.5 million guest arrivals, which reflected an increase of 3.0% year-on-year. 2017 was another record year for tourism, with a further 6% growth being observed. The following figure shows the relationship between guest arrivals at accommodations in Bangkok and a timeline of political events between 2008 and 2017. The chart illustrates the resilience of Bangkok's tourism industry as international tourist arrivals continue to grow in spite of the multiple crises that occurred over the last decade, ranging from political protests and terrorist attacks to flooding and military coups.

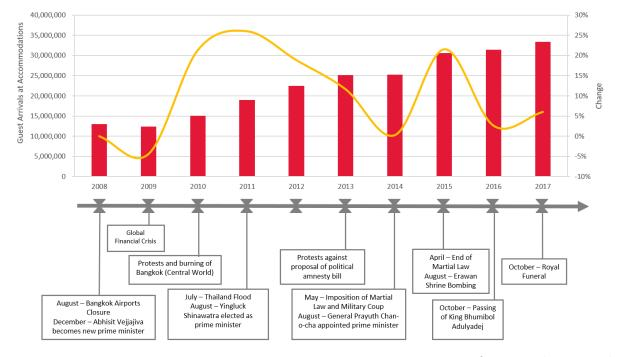


FIGURE 4: GUEST ARRIVALS AT ACCOMMODATIONS IN BANGKOK AND POLITICAL TIMELINE

Source: Department of Tourism and HVS Research

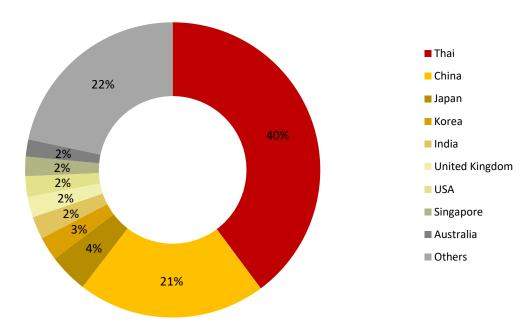
Source Markets

Figure 5 illustrates the nationality of visitor arrivals at accommodation establishments in Bangkok in 2016. The largest international feeder markets were China, Japan, Korea and India, which together made up approximately 30% of total guest arrivals. China alone contributes to 21% of visitor arrivals and is one of the fastest growing sub-segments within the East Asia market, experiencing a growth of 29% per annum as a result of increased air access by charters and low-cost carriers from secondary and tertiary cities in China. The crack-down on the 'zero-dollar'



tours only had a temporary impact in late 2016. Data by country for 2017 was not released at the time of this article.

FIGURE 5: SOURCE MARKET, BANGKOK, 2016



Source: Department of Tourism

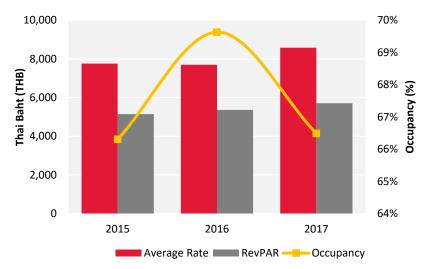
Seasonality

Although Thailand as a whole remains a seasonal destination due to its strong dependency on leisure tourism, Bangkok observes minimal fluctuations in arrivals due to the city's reliance on other market segments such as corporate as well as domestic demand. As a result, seasonality is relatively flat, with only minor dips that result from internal events such as political issues and natural events such as flooding. Between 2011 and 2016, the average length of stay for Thai visitors to Bangkok remained stable at an average of 3.3 days, while the average length of stay for foreign visitors were recorded at an average of 4.8 days. Short haul visitors tend to stay for a shorter period of time than long haul visitors, hence contributing to the shortening the overall average length of stay.



Luxury Hotel Market Performance





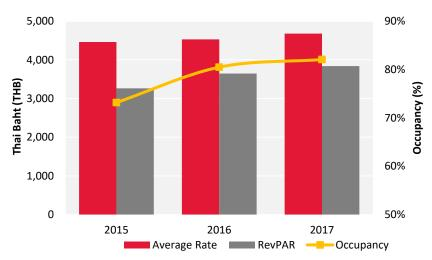
Source: HVS Research

The aggregate performance of representative sample of 1,800 approximately rooms is shown in Figure 6. Between 2015 and 2017. average rate achieved a CAGR of 5%. This market experienced limited supply growth until the opening of Park Hyatt Bangkok in 2017. Thus, the sample experienced a decline in its occupancy level of four percentage compared to the previous

year, while successfully improving its average rate, which increased by 12% in 2017, resulting in a positive growth in RevPAR of 6%.

Upscale Hotel Market Performance

FIGURE 7: UPSCALE HOTEL PERFORMANCE, BANGKOK, 2015 - 2017



Source: HVS Research

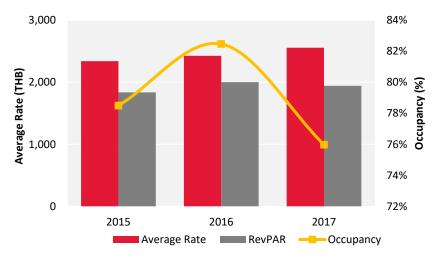
The upscale hotel market consists of branded hotels in Sukhumvit area of Bangkok. The aggregate performance of representative sample of approximately 5.000 rooms is shown in Figure 7. Upscale hotels registered healthy occupancy levels, which hovered around the high 70% mark and reached 80% for the first time in 2016. minor growth occupancy was seen in

2017 as hoteliers shifted their strategies to increase average rates. Between 2015 and 2017, average rate grew by 2% per annum, which was the strongest growth experienced since 2012. This could be attributed to a period of increased demand and political stability in the market. As a result, the market experienced positive growth in RevPAR of 8% per annum.



Midscale Hotel Market Performance

FIGURE 8: MIDSCALE HOTEL PERFORMANCE, BANGKOK, 2015 - 2017



Source: HVS Research

The aggregate performance of representative sample of approximately 2,000 rooms is shown in Figure 8. Majority of the midscale hotels in this sample are located in Sukhumvit area with good accessibility to the mass transit systems of Bangkok. In 2017, a decline in occupied room nights was attributed to the new supply entering the market. This increase

resulted in a decline in occupancy among midscale hotels as the market absorbed the new supply. On another hand, average rates grew annually by 5% over the period. Given the dynamics of occupancy and average rate outlined, RevPAR posted a healthy CAGR of 4%.

Hotel Supply and Pipeline

According to HVS Asia-Pacific Hotel Operator Guide 2018, the hotel pipeline landscape in Bangkok is extensive with approximately 10,000 branded hotel rooms entering the market over the next few years. Bangkok's total room inventory is expected to increase by approximately 30% between 2018 and 2022. Notable hotel developments are highlighted below.

FIGURE 9: HOTEL PIPELINE - BANGKOK

Proposed Property	Area	Number of Rooms	Estimated Opening Date
Hotel Nikko Bangkok	Sukhumvit	300	2018
Hyatt Regency Bangkok Sukhumvit	Sukhumvit	273	2018
Vib Sanampao	Sanampao	89	2018
Waldorf Astoria Bangkok	Rachadamri	171	2018
Bangkok Edition	Sathorn	155	2019
Four Seasons Hotel Bangkok	Chao Phraya River	300	2019
ibis Styles Bangkok Sukhumvit 4	Sukhumvit	133	2019
New World Grand Rama 9	Rama IX	285	2019
Novotel Bangkok Sukhumvit 4	Sukhumvit	185	2019
Rosewood Bangkok	Sukhumvit	159	2019
Vib Sathorn	Sathorn	180	2019
dusitD2 Chaengwattana	Chaengwattana	200	2020
Melia Bangkok Bangna	Bangna	315	2020
Solaria Nishitetsu Hotel	Sukhumvit	280	2020
The Langham	Chao Phraya River	253	2021

Source: HVS Research



2018 Outlook

Bangkok is one of South East Asia's main tourist destinations, offering a variety of attractions, good infrastructure and a secure environment. Despite the political demonstration and bombings, the city's tourism industry has been a growth driver of the national economy. With continued marketing efforts by the Tourism Authority of Thailand, we consider that Bangkok is likely to remain a favoured destination in Asia. Furthermore, the relatively prolonged period of stability should give confidence to international MICE organisers to start reconsidering Bangkok as a MICE destination and lead to the continued growth of leisure visitors.

The further expansion of the two main international airports in Bangkok will ensure that the city maintains its status as a gateway city, not only for visitors to Thailand, but also for visitors to the Mekong region. However, it should be noted that typically regional visitors have a shorter length of stay than long-haul visitors. The growing popularity of destinations in Thailand should help boost the number of visitors who will spend a few nights transiting in Bangkok. Accessibility within the city should be further ameliorated when the expansion of the mass transit systems is completed.

The overall stability in the market has contributed to the strong performance of hotels during the first two quarters of 2018. The outlook for the remaining months of 2018 is optimistic, driven by expected strong demand levels in international visitor arrivals, coupled with the political stability in the market with elections being postponed to 2019. It is important to also note there is a considerable amount of new branded supply entering the market in the foreseeable future. The right balance between demand and supply of hotel rooms in Bangkok over the short to medium terms will be vital to the success of the lodging industry. We further expect traditional non-core areas to the be the focus of new development, especially those along the new mass transit system routes. Continuous efforts to promote the destination, improve its infrastructure and overall tourism experience should be key priorities going forward.



About HVS

HVS, the world's leading consulting and services organization focused on the hotel, mixed-use, shared ownership, gaming, and leisure industries, celebrated its 35th anniversary in 2015. Established in 1980, the company performs 4,500+ assignments each year for hotel and real estate owners, operators, and developers worldwide. HVS principals are regarded as the leading experts in their respective regions of the globe. Through a network of more than 40 offices and more than 500 professionals, HVS provides an unparalleled range of complementary services for the hospitality industry. HVS.com

Superior Results through Unrivalled Hospitality Intelligence. Everywhere.

HVS ASIA PACIFIC is represented by seven offices in Hong Kong, Bangkok, Beijing, Mumbai, Shanghai, Shenzhen and Singapore. HVS hosts important industry events in the region, including the China Hotel Investment Conference (CHIC) in Shanghai, now in its 14th year and various HVS Hotel Market Connections events and Learning Seminars. Additionally, HVS publishes a wide range of leading research reports, articles and surveys, which can be downloaded from our online library.

The team works on a broad array of projects throughout the asset life-cycle that include economic studies, hotel valuations, operator search and management contract negotiation, development strategies for new brands, hotel asset management, research reports and investment advisory for hotels, resorts, serviced residences and branded residential development projects. HVS Bangkok's clients include key investors, developers, hotel operators and lenders.

About the Authors



Pawinee Chaisiriroj is a Manager at HVS Bangkok, providing a range of consulting and advisory services for the hospitality industry in the Asia Pacific region.

Prior to joining HVS, Pawinee gained experiences in hotel operations with the Ritz-Carlton, Mandarin Oriental and Four Seasons. Pawinee holds an Honours Bachelor of Arts Degree in Hospitality Management with Real Estate Finance and Revenue Management from Glion Institute of Higher Education in Switzerland.



Paola Orneli Bock joined the team as the Vice President to head HVS office in Bangkok. Paola has over 10 years of hospitality consulting experiences. In her last engagement, prior to

joining HVS, Paola headed the hospitality team of Cushman & Wakefield in China. Paola holds a BSc from Ecole Hôtelière de Lausanne.