





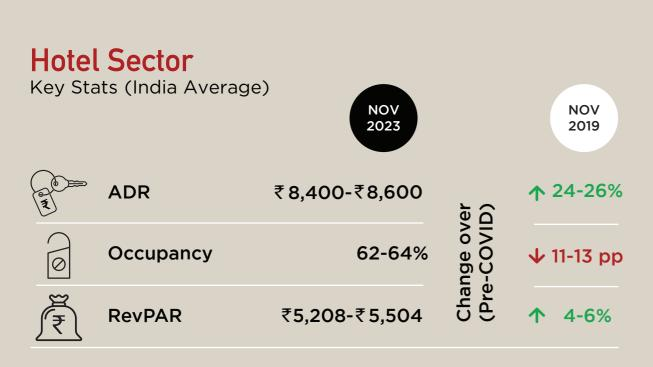




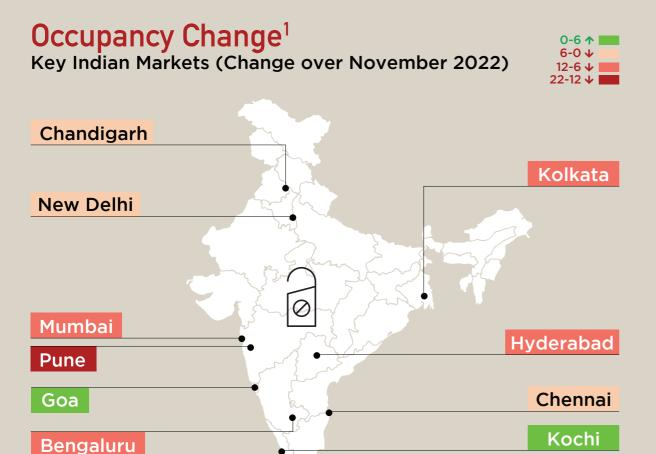
INDIA'S MOST EXCLUSIVE HOSPITALITY SUMMIT

AT THE LEISURE CAPITAL INDIA









ADR Change² Key Indian Markets (Change over November 2022)

Chandigarh Kolkata **New Delhi** Mumbai Hyderabad Pune Chennai Goa Kochi Bengaluru



Source: HVS Research; Data collated by HVS from 18 hotel operators and media reports as of 19th December 2023

Key Highlights

(November 2023)

- In November 2023, domestic air passenger traffic in India recorded a 9% year-on-year increase.
- However, the nationwide hotel occupancy rate for the month declined over the same period in the previous year primarily due to the festive season, a trend particularly visible in Pune, Bengaluru, and Mumbai. The exceptional performance of nationwide occupancy in November 2019 before the pandemic, further accentuates the decline seen in 2023.
- In line with the season, Goa regained its spot at the top with the highest average rates (surpassing INR 12,000) followed closely by **Mumbai** (also exceeding INR 12,000).
- Kolkata saw a substantial 30% spike in its average rates from the previous month and a 23% increase compared to November 2022.

Source: HVS Research

HVS Monday Musings



HVS in the News







With 7.2 mn arrivals between Jan-Oct India's inbound tourism witnesses 55% y-o-y increase

READ MORE >



India's Growing Wedding Market Grandeur



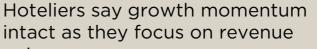
26 Luxury boutique hotel association Nov Relais & Châteaux's big India plans 2023





Embracing Contactless Check-in with DigiStay in the Indian Hotel Sector











Nov 2023 gains





Unlocking the Potential of the Extended-stay Hotel Segment in India





The Global Reach of Hospitality: A Conversation with Dr Binod Chaudhary

READ MORE >

HVS Research

Recent publications



Mar

2023

HVS ANAROCK India Hospitality Industry Overview 2022

Sustainability in the

Hospitality Industry

Source: BSE website; Share movements data as on 1st December, 2023



DOWNLOAD NOW



Share Price Movement

Company	Market Cap (₹Cr)	Previous Close (₹)	52-week High (₹)	52-week Low(₹)
IHCL	60,587.18	421.6	436.2	280.2
EIH	14,771.10	237.8	274.6	150.4
Chalet Hotels	11,994.02	589.7	620.1	312.4
Lemon Tree Hotels	8,952.39	114.2	126.7	70.2
Mahindra Holidays & Resorts	7,919.41	393.9	469.8	237.8
Samhi Hotels Ltd	3,894.11	175.4	181.9	127.4
Royal Orchid Hotels	850.59	310.5	384.7	206.3

What We Offer

CONSULTING & VALUATION

TRANSACTION ADVISORY

ASSET MANAGEMENT **EXECUTIVE** SEARCH

Source: BSE

To know more. connect with us



President (South Asia) mlamba@hvs.com +91 98113 06161

Mandeep S. Lamba



Ajay Mehtani Sr. VP (South Asia) amehtani@hvs.com +91 98110 54921



Akash Datta Sr. VP (South Asia) adatta@hvs.com

+91 98995 17404



t: +91 124 488 55 80

©2023 HVS ANAROCK Hotel Advisory Services Pvt. Ltd. All rights reserved.